# GOV.UK

Find and compare schools in England

# **Ernesford Grange Primary School**

### 2019 Performance Data

Address:	Foxton Road, Coventry, CV3 2HN
School type:	Community school
Education phase:	Primary
Gender of entry:	Mixed
Ofsted rating:	2 Good
	Inspected 06 Mar 2019
Local authority:	Coventry
Headteacher / Principal:	Mr Ian Taylor
Age range:	2 to 11
Religious character:	Does not apply
Admissions policy:	Not applicable
Unique reference:	103658
Apply for a place:	Primary
Financial information:	Schools financial benchmarking
Further information:	Get information about schools
Compare similar schools	: Primary



2019data may no longer reflect a school's current performance. More info

No primary test or exam data has been published for 2020 or 2021

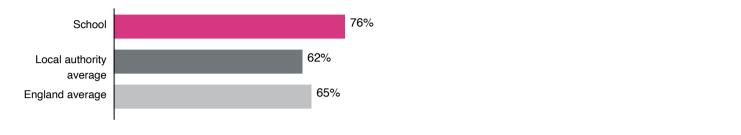
#### ▼Abou these results

This page shows <u>final</u> results data for pupils who completed <u>key stage 2</u> in the summer of 2019. These figures were published in March 2020.

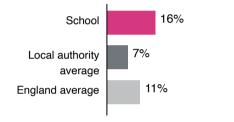
## Progress score in reading, writing and maths



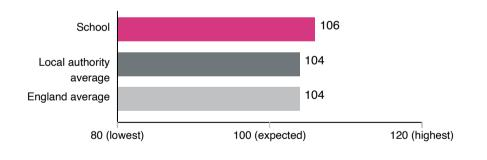
# Pupils meeting expected standard in reading, writing and maths



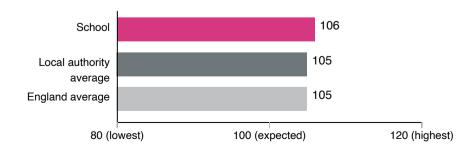
### Pupils achieving at a higher standard in reading, writing and maths



### Average score in reading



#### Average score in maths





#### About this data

#### ▼ Abbreviations

- LOWCOV = Low coverage: shown for the 'value added' measure and coverage indicator where schools have less than 50% of pupils included in calculation of the measure
- NA = Not applicable: figures are either not available for the year in question, or the data field is not applicable to the school or college
- NE = No entries: the school or college did not enter any pupils or students for the qualifications covered by the measure
- NEW = New school or college
- NP = Not published: for example, we do not publish Progress 8 data for independent schools and independent special schools, or breakdowns by disadvantaged and other pupils for independent schools, independent schools and non-maintained special schools
- RE = Redacted: we redact these figures if they do not allow the calculation of a reliable estimate and therefore don't provide a fair measure of performance. For transparency, we publish the headline information for these providers separately in the national achievement rates tables.
- SN = Small number: the number is subject to rounding and is less than 3
- SP = Small percentage: the percentage is subject to rounding and is between 0% and 0.5%
- SUPP = Suppressed: in certain circumstances we will suppress an establishment's data. This is usually
  when there are 5 or fewer pupils or students covered by the measure (29 for apprenticeships
  measures). We avoid making these figures public to protect individual privacy. We may also suppress
  data on a case-by-case basis.
- -- = Null: figures are either not available for the year in question, or the data field is not applicable to the school or college.